

U.S. Army Research, Development and Engineering Command



TECHNOLOGY DRIVEN. WARFIGHTER FOCUSED.

Reuse of Model Based Definition Data to Increase Army Efficiency and Reduce Lifecycle Costs

Paul Huang Army Research Laboratory MBE Program Leader



Agenda

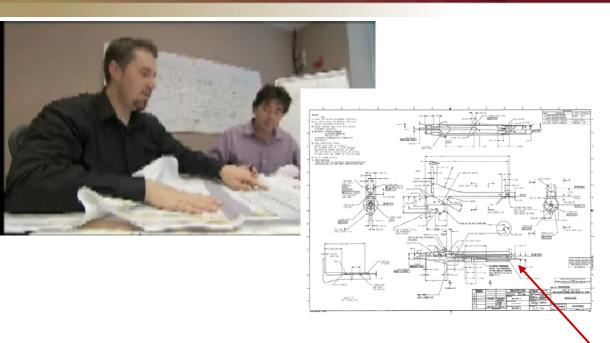


- Define Model Based Enterprise (MBE)
- Obtain High Level Management Understanding and Support for implementing MBE activities in DoD.
- Explain how MBE contributes value throughout the weapon system life cycle
 - Design and production
 - Field operations (Training, Tech Pubs and manuals)
 - Depot Operations
 - Supply Chain Activities
- Discussion Questions and Answers



What are Models?

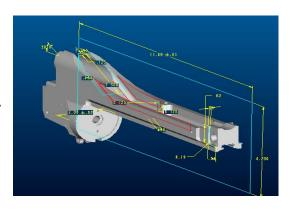


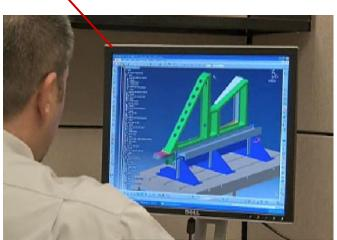


FROM THIS

Today Drawings come from models

TO THIS





TECHNOLOGY DRIVEN. WARFIGHTER FOCUSED.



What is MBE?



The Model Based Definition (MBD) is created at the beginning of the lifecycle then reused throughout the enterprise, thus creating the Model Based Enterprise (MBE)

MBE is an integrated and collaborative environment, founded on 3D product definition (MBD) shared across the enterprise, enabling rapid, seamless, and affordable deployment of products from concept to disposal.





MBD

Concept

Design

Production

Sustainment

End Of Life





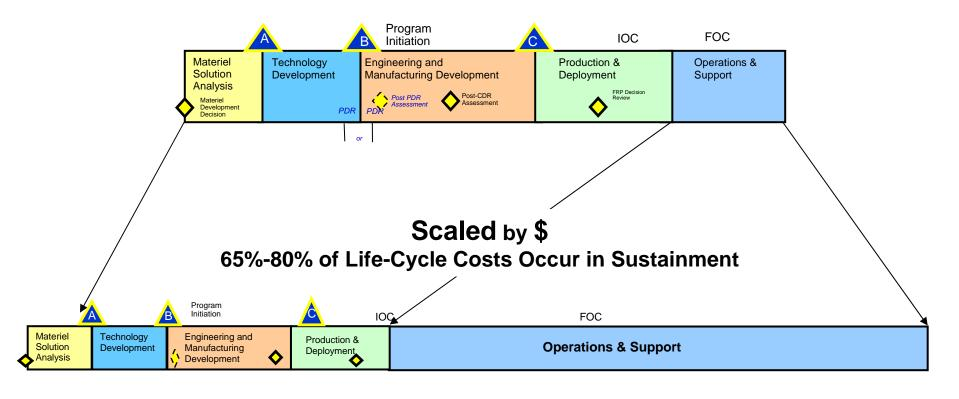






MBE Payoff

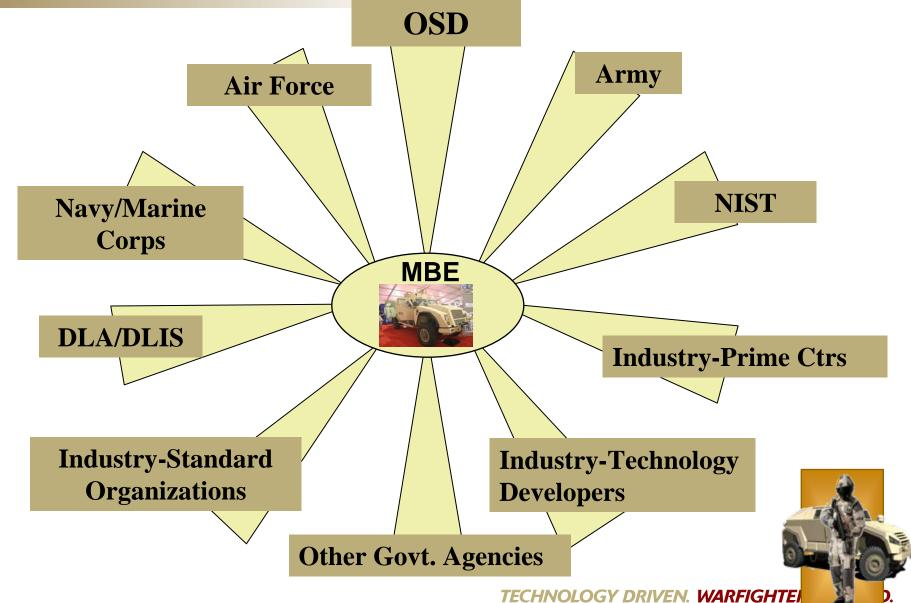
MBE will help DoD to field, maintain, and upgrade weapons system more rapidly and economically over the lifecycle





MBD/MBE Team Members & Collaborators





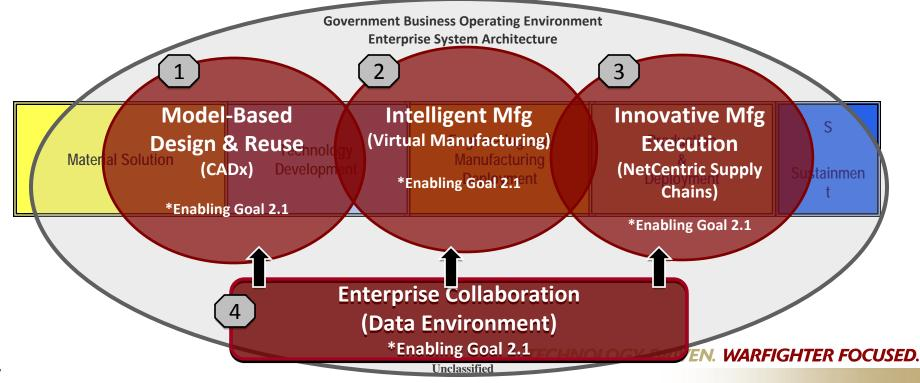


Where is MBE Needed?



MBE is needed across all of the Acquisition, Technology, and Logistics Lifecycle areas:

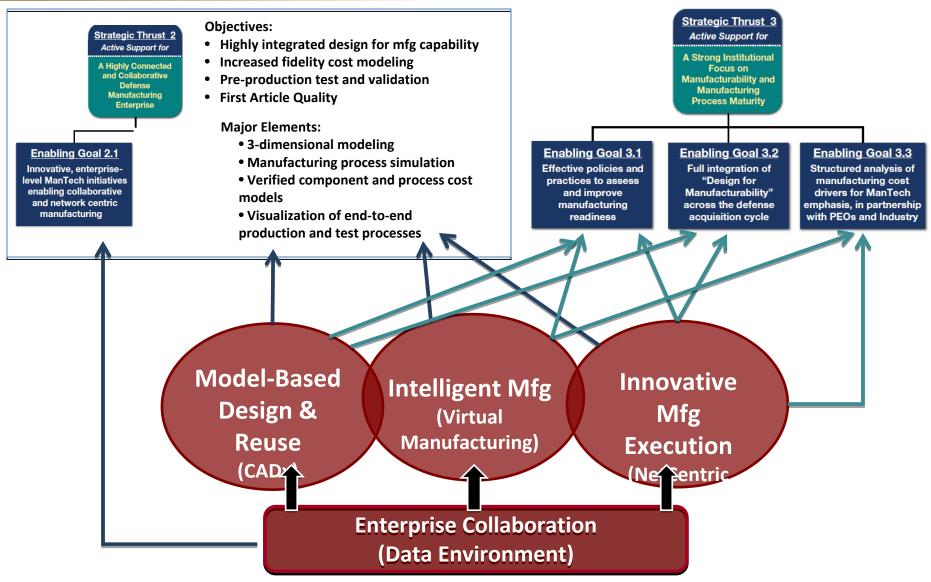
- **1. Model-Based Design & Reuse** Design optimization through integrated applications and CAD interoperability
- 2. Intelligent Mfg Reduce manufacturing risk and cost through modeling and simulation methodologies
- **3. Innovative Mfg Execution** Network Centric mfg and single digital master files
- **4. Enterprise Collaboration** Seamless collaboration across design and production networks





MBE Links to DOD ManTech Strategic Plan








MBE role in Lifecycle Activities Design and Production







State of the Industry

- 3D Models drive all CAD.
 2D data is a derivative of the models
- PLM database associates Models with Metadata in a logical structure
- Models becoming the Master

Future State of Practice in Industry and Army - DOD

- Fully Annotated 3D Model are the Master
- Reuse models for production activities such as machining, line layout, work instructions
- Fully defined 3D TDP
- Certification of MBD data and the Product Master

Increasing capability rapidly being introduced by major CAD Vendors

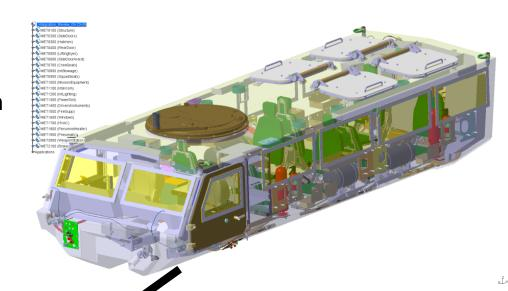



Success Story Reuse of MBD Data from Design to Production



MRAP Egress Trainer

- •MRAP's may roll over when hit with blast from mines or IEDs
- Trainers used to drill soldiers how to rapidly escape a roll over





MRAP Plus Egress Trainer Design Start to Release 19 Days

MRAP Egress Trainer Metrics using MBE



No Drawings/only Models which are all fully annotated.

- Design hours bid: without MBE <u>26,000 hrs</u>: with MBE by MBE Team <u>1,500 hrs</u> Actual: <u>968 hrs</u>
 - Saving-25,000 hrs Enabled by reuse of MBE data.
- Design Start: 9/18 Finish/Model Release: 10/1/09 9 Working Days
- Manufacturing Bill of Materials (MBOM) Start: 10/2
 Finish/Release: 10/7/09
- Production Support for Design: Budgeted 720 hrs Act 0 hrs
- Required Wt Structure: 9,500 lbs Actual 9,440 lbs



MBE role in Lifecycle Activities Field Ops, Training & Tech Pubs





State of the Industry

Illustrations are Recreated Based on Old Design Data or line drawings

- Tech Manuals are 2D Based With Limited 3D Content
- Tech Manuals are a Serial Process Started Late in the Project Lifecycle often later than the vehicle is fielded

Future State of Practice in Army

- Reuse MBE data for audio visual instructions (AVIs) in technical pubs and manuals
 - Operator manuals
 - Level 1 Maintenance Manuals
 - Depot Maintenance Work Req
- Today Soldiers learn quicker using visual instructions instead of text
- Configuration Management of data to insure correct version is available
- 3D Interactive manuals (respond to queries)



Opportunity to dramatically improve effectiveness of Pubs

Unclassified



Success Story Reuse of MBE Data for Training



Stryker Maintenance Training System (MTS) Device

- 3D data used to create immersive training environment
- The MTS is a family of computer-based training devices that interactively simulate and demonstrate performance of scheduled and unscheduled maintenance and repair actions in a virtual-reality environment. MTS classroom training is presented in 3D interactive format identical to that obtainable from netcentric MBE data.
- Sryker Maintenance Trainers estimate a savings of 25% in maintenance and repair time in the field.
- ROI Estimate yearly maintenance and repair time for a single vehicle approximately 1,000 hours. Applying an average labor cost of \$100 / hr to an estimated number of vehicles in service of 1000, yields an <u>estimated yearly ROI</u> for <u>reuse of Net-Centric MBE Data as interactive 3D models imbedded</u> within animated instruction files is \$25M.







MBE role in Lifecycle Activities Depots





Current State of Depot Practice

- Typically the Depots receive only limited 2D TDPs at best. Many times nothing.
- Work instructions are paper based with pictures of disassembled hardware
- There is typically no PLM and limited ERP
- No manufacturing simulations

Future State of Depot Practice

- Digital Depot activities are currently being piloted at:
 - RRAD, LEAD
- Working with technology providers to perfect Ltwt PDF work Instructions
- Depots will receive 3D data
- Visual based work instructions on the shop floor
- Simulation based shop floor planning for streamlining new mission requirements
- Integration of data from PLM, ERP, and MES

Depots Are One Of The Largest Potential Users Of MBE Data




Benefits for all Depots

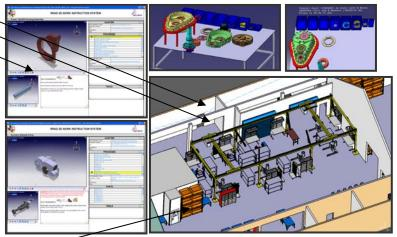


Bradley Cross Drive Transmission

- Prior to initial production start
 - Process plans without first article
 - Optimize layout
 - Optimize factory flow
 - Create work instructions
- Simulate in pixels rather than in brick and mortar
- Complete multiple simulation scenarios in order to determine best possible processes



















Photos courtesy of RRAD



Success Story Implementation of MBE Tools at RRAD



AT RRAD

- Two teams trained and functioning
 - Methods and Standards
 - BFV Transmission Flow
 - Caterpillar engine rebuild
 - Production Documentation
 - BFV Transmission Work Instructions
 - On shop floor now
 - L3 Com wants the work instructions
 - BFV 25mm Gun rebuild
 - BFV Turret Servo Drives rebuild









Potential Depot Metrics for Improved Operations



This program will prove the value of interactive visual based documents and provide an affordable solution that is ready for adoption by the Army resulting in:

- 30% Reduction in time to layout or rebuild line, work stations, and assignment of tasks and tools
- 25% Increase in more rebuilt vehicles in the first 3 months of operation
- 30% Reduction in operator training time
- 50% Improvement in clarity of Work Instructions
- 20% Reduction in rebuild costs for vehicles during first 3 months of operation





Questions?

